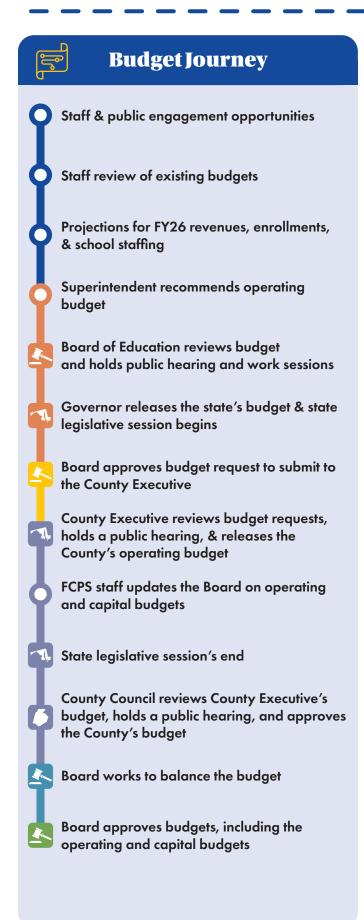
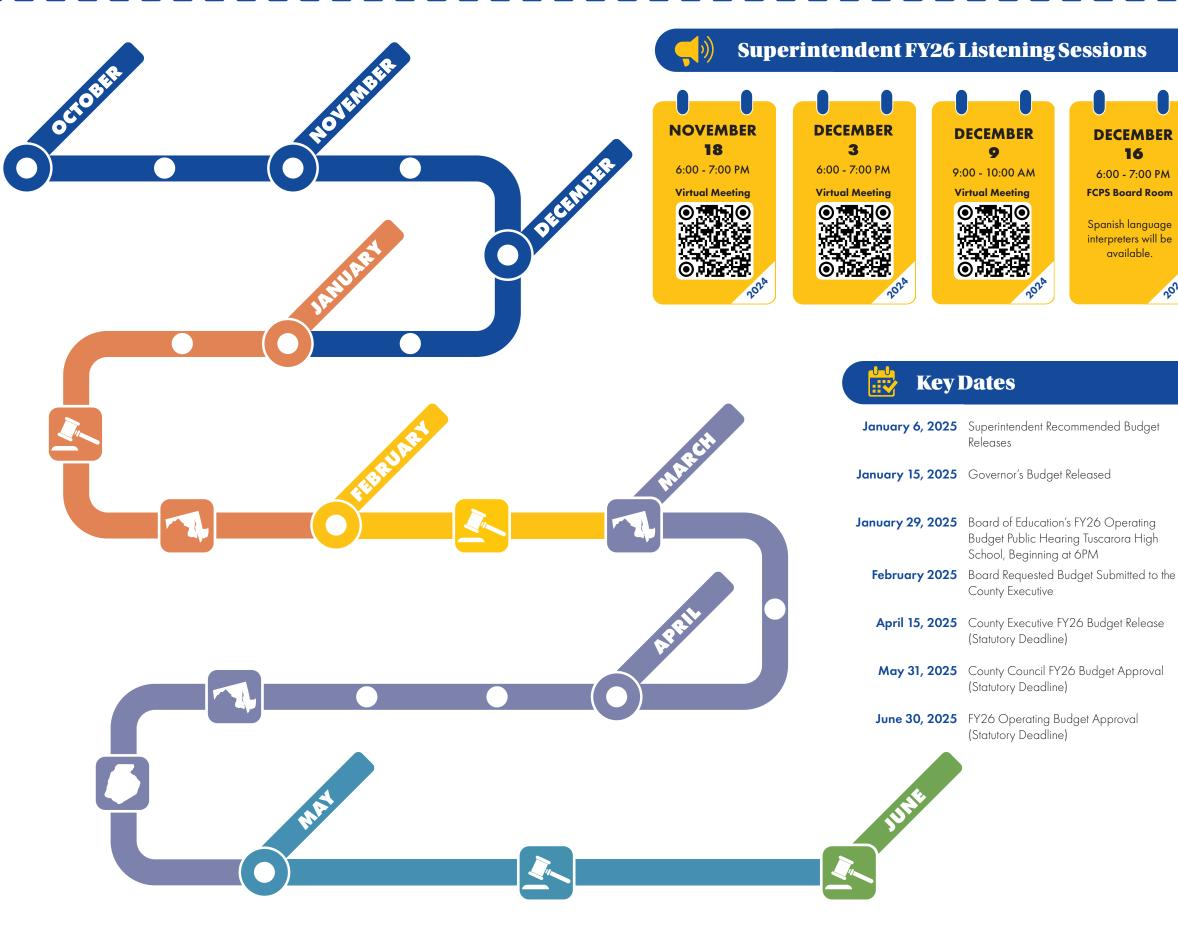
The Roadmap to FY2026

16





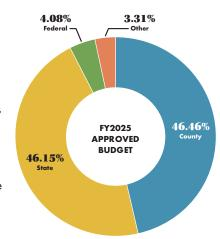
How is FCPS Funded?







- 1. State Funding: The State of Maryland provides a significant portion of the financial support administered by the Maryland State Department of Education. The majority of the programs require a state and local share, which together fund the required per pupil allocation. The majority of the funding is based upon the number of eligible students enrolled in FCPS. In FY2025, state funding was 46.15% of the FCPS operating budget revenue.
- 2. Local Funding: Frederick County provides funding to FCPS through its operating budget. By law, the county is required to provide local funds for the next fiscal year at the same per-pupil allocation as the current fiscal year. If there is no enrollment growth, local funding can remain the same as that of the previous year. In FY2025, local funding was 46.46% of the FCPS operating budget revenue.
- Federal Funding: Although a smaller portion than the state and local funding, federal
 funds are also allocated to public schools. These funds often come through specific grants
 and programs aimed at supporting disadvantaged students, special education, and other
 targeted needs. In FY2025, federal funding was 4.08% of the FCPS operating budget
 revenue.
- 4. Other Sources: FCPS other revenue sources include, but are not limited to, sports fees, use of facilities fees, earnings from interest, p-card rebates and the use of fund balance. For FY2025, other revenue sources accounted for 3.31% of the FCPS operating budget.



Where do we work?

School-based staff includes staff who directly interact with students on a daily basis such as teachers, administrators, paraprofessionals, school-based administrative support staff,


therapists, school psychologists, school counselors, PPWs, CASS workers, user support specialists, custodians, food and nutrition staff, bus drivers and bus assistants.

School-Based	90.7%
Central Office	9.3%

Where does the money go?

Total Budget	\$940,773,379	
Salaries, Wages, & Fringes	85.3%	
Contracted Services	5.0%	
Supplies & Materials	4.5%	
Other	4.0%	
Equipment	1.0%	
Transfers	0.2%	

Adopted Operating Budget





How many students attend FCPS?

